

• Large 32 in x 36 in /

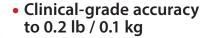
81 cm x 91 cm platform

Portable scale with vertical

fold-up storage

easier patient

access



- Quick and easy mobility for transport or storage
- Up to 99 tares (optional) to store wheelchair weights for efficient patient weighing
- Hold/Release key to hold weight after leaving the scale for better patient care
- Interface with a PC or printer via serial, USB or optional Wi-Fi or wired **Ethernet for EMR**

Welch Allyn<sup>®</sup>

**StableSENSE** 

 Patient ID barcode scanning sends 14-digit patient ID to indicator for **EMR/EHR records** 



D

Ε

T

E

C

Т 0

## **Easily-Collapsible Column**

With only one hand you can quickly slide the release lever and fold down the 6550's column for easy transport or vertical storage.





## **Low-Profile, Thin Platform**

The platform is only 2.2 inches/56 mm high for easy patient accessibility and comfort while weighing either standing or in a wheelchair.



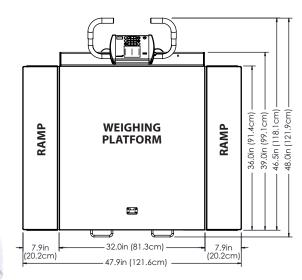
Enjoy the time-saving benefits of this

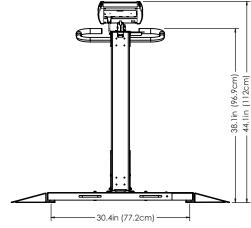
scale, by using the convenient pushbutton or keypad tare to remove the wheelchair weight.

The 6550's dual-access ramps go all the way to the ground and allow maximum convenience for loading and unloading patients from either side of the scale. These unique ramps require only half the effort for a healthcare professional to roll a wheelchair-bound patient onto the scale than competitor's models.









6550 Capacity 1,000 lb x 0.2 lb / 450 kg x 0.1 kg

**6550KGEU Capacity** 300 kg x 0.1 kg or 350 kg x 0.2 kg (OIML EC Class III)

**Platform Size** 32 in x 36 in / 81 cm x 91 cm

**Display** Weight: 5-digit, 7-segment, 7/8 inch (22.2 mm) high LCD Height: 4-digit, 7-segment, 1/2 inch (12.7 mm) high LCD

**Keyboard** Membrane type with 19 keys

Connectivity Ports RS232 serial and USB (standard), wired and Wi-Fi Ethernet (optional)

**Display Dimensions** 6.8 inch H x 7.6 inch W x 1.8 inch D

(171.4 mm W x 193.8 mm H x 44.4 mm D)

**Power** 6 AA cell Alkaline, Ni-Cad or NiMH batteries (not included) OR an optional 12 VDC 1.25A wall plug-in AC power adapter

(Detecto part number MV1PWR)

**Resolution** 5,000 divisions, maximum

**Operating Temperature** 14° to 104° F (-10° to +40° C)

**UPC Code** 809161139402

Net Weight 100 lb / 45 kg

Shipping Weight 120 lb / 54 kg

DETECTO reserves the right to improve, enhance, or modify features and specifications without prior notice.



33.9in (86cm)

REGISTERED 9001

203 E. Daugherty, Webb City, MO 64870 USA Ph: 417-673-4631 or 1-800-641-2008 Fax: 417-673-2153



code on vour smartphone for more product info.

## **SOLD BY:**

Mobile: m.detecto.com